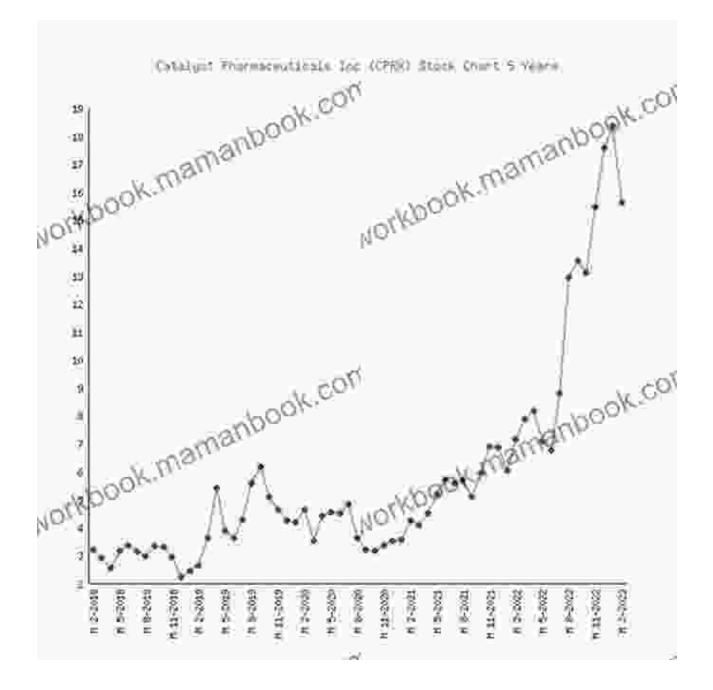
# Price Forecasting Models For Catalyst Pharmaceutical Partners Inc Cprx Stock



Price-Forecasting Models for Catalyst Pharmaceutical Partners, Inc. CPRX Stock (NASDAQ Composite Components Book 1112) by Ton Viet Ta ★ ★ ★ ★ ★ 5 out of 5



Language	:	English
File size	:	1629 KB
Text-to-Speech	:	Enabled
Screen Reader	:	Supported
Enhanced typesetting	:	Enabled
Word Wise	:	Enabled
Print length	:	56 pages
Lending	:	Enabled

DOWNLOAD E-BOOK []

Catalyst Pharmaceutical Partners Inc. (CPRX) is a biopharmaceutical company focused on developing and commercializing novel treatments for orphan diseases. The company's lead product, Firdapse, is approved for the treatment of Lambert-Eaton myasthenic syndrome (LEMS).

CPRX stock has been a volatile performer in recent years. The stock price reached a high of \$62.30 in 2018, but has since fallen to around \$20.00. This volatility has made it difficult for investors to predict the future direction of the stock price.

In this article, we will discuss several price forecasting models that can be used to predict the future direction of CPRX stock. We will also discuss the limitations of these models and provide some tips for investors.

#### **Price Forecasting Models**

There are a number of different price forecasting models that can be used to predict the future direction of a stock price. These models can be divided into two main categories:  \* Technical analysis models use historical price data to identify trends and patterns that can be used to predict future price movements. \*
Fundamental analysis models use financial data to evaluate a company's financial health and prospects.

#### **Technical Analysis Models**

Technical analysis models are based on the assumption that history repeats itself. These models use historical price data to identify trends and patterns that can be used to predict future price movements.

Some of the most popular technical analysis models include:

\* Moving averages \* Bollinger Bands \* Relative Strength Index (RSI) \* Stochastic oscillator

Technical analysis models can be used to identify potential trading opportunities. However, these models are not always accurate, and they should not be used as the sole basis for making investment decisions.

### **Fundamental Analysis Models**

Fundamental analysis models use financial data to evaluate a company's financial health and prospects. These models take into account factors such as:

\* Revenue \* Earnings \* Cash flow \* Debt \* Management team

Fundamental analysis models can be used to identify companies that are undervalued or overvalued. However, these models are not always accurate, and they should not be used as the sole basis for making investment decisions.

#### **Limitations of Price Forecasting Models**

It is important to note that all price forecasting models have limitations. These limitations include:

\* **Data limitations**: Price forecasting models are only as good as the data that they are based on. If the data is inaccurate or incomplete, the model will not be able to make accurate predictions. \* **Model assumptions**: Price forecasting models are based on a number of assumptions about the future. If these assumptions are not correct, the model will not be able to make accurate predictions. \* **Randomness**: The stock market is a complex system, and there is a great deal of randomness involved in price movements. This randomness can make it difficult for price forecasting models to make accurate predictions.

### **Tips for Investors**

Investors should be aware of the limitations of price forecasting models. These models can be used to identify potential trading opportunities, but they should not be used as the sole basis for making investment decisions.

Here are some tips for investors:


\* Use multiple price forecasting models to get a more complete picture of the future. \* Consider the limitations of each model before making any investment decisions. \* Be aware of the risks involved in investing in stocks. \* Only invest money that you can afford to lose. Price forecasting models can be a useful tool for investors. However, it is important to be aware of the limitations of these models. Investors should use multiple price forecasting models to get a more complete picture of the future, and they should consider the limitations of each model before making any investment decisions.



Price-Forecasting Models for Catalyst Pharmaceutical Partners, Inc. CPRX Stock (NASDAQ Composite Components Book 1112) by Ton Viet Ta


🜟 🚖 🚖 🊖 🛔 5 ou	t	of 5
Language	;	English
File size	:	1629 KB
Text-to-Speech	;	Enabled
Screen Reader	:	Supported
Enhanced typesetting	:	Enabled
Word Wise	;	Enabled
Print length	;	56 pages
Lending	:	Enabled

DOWNLOAD E-BOOK



## Empowering Students to be the Experts: Reshaping the Learning Landscape

Traditional education models have long been characterized by a teachercentric approach, where students are passive recipients of knowledge....



# Shangri La Frontier 82 Katarina: A Comprehensive Analysis of the Mythical Blade's Abilities and Impact

: Unveiling the Legendary Shangri La Frontier 82 Katarina Within the immersive realm of Shangri La Frontier, a captivating MMORPG that...